RESEARCH ARTICLE

Growth Response of Weed Species in a Paddy Field under Elevated Temperatures

Md. Shahidul Haque Bir[†], Le Thi Hien[†], Ok Jae Won, Aung Bo Bo, Farrukh Ruziev, Mirjalol Umurzokov, WeiQiang Jia, Hye Jin Yun, Botir Khaitov, and Kee Woong Park^{*} Department of crop science, Chungnam National University, Daejeon 34134, Korea † These authors contributed equally to this work as the first authors.

Abstract

The present study aimed to investigate the growth response of rice and paddy weeds under varying temperatures created artificially in the phytotron under field condition. Rice (Oryza sativa L.), three annual (Ludwigia prostrata, Monochoria vaginalis, and Echinochloa oryzicola) and three perennial (Scirpus planiculmis, Eleocharis kuroguwai, and Sagittaria sagittifolia) paddy weeds were grown under different temperature regimes (ambient, ambient+0.8°C, ambient+1.9°C, and ambient+3.4°C). It was observed that the growth of both rice and paddy weed species increased with the elevation of temperature. However, the growth of weeds was much greater than that of rice under elevated temperature. The shoot dry weight of rice was 8.9%, 13.1%, and 30.4% greater at the ambient+0.8, +1.9 and +3.4°C, respectively compared to the ambient temperature. Among the paddy weed species, L. prostrate exhibited the most significant increased level of both dry weight and leaf area presenting 211.8% and 214.3% higher, respectively at the ambient+3.4°C than that of the ambient temperature. Growth of E. oryzicola and M. vaginalis were slightly higher compared to the growth of rice under elevated temperature. The growth of perennial weed species of S. sagittifolia exhibited 124.8% higher dry weight at the ambient+3.4°C than at the ambient. Our findings suggest that elevation temperatures might provide an even greater competitive advantage to weeds with concomitant negative effects on rice production.

Keywords: Dominant weed population, Global climate change, Rice, Temperature elevation

Introduction

Climate change is one of the main factors that may directly or indirectly influence the physiology of plants. Climate change projections suggest 0.3° C to 4.8° C increase of global average temperature by the end of the 21st century with a likely increase of at least 1.5° C (IPCC, 2013). Global climate has been changing due to human activities like emissions of greenhouse gases cloudiness, aerosols, and land use changes in recent decades. Changes in atmospheric CO₂ levels, temperature, rainfall, and other weather conditions affect the dynamics of weed species, distribution and their



OPEN ACCESS

*Corresponding Author: Phone. +82-42-821-5726 Fax. +82-42-822-2631 E-mail. parkkw@cnu.ac.kr

Received: November 15, 2018

Revised: December 20, 2018

Accepted: December 20, 2018 © 2018 The Korean Society of Weed Science and The Turfgrass Society of Korea



This is an Open Access article distributed under the terms of

the Creative Commons Attribution Non-Commercial License (http://creativecommons.org/licenses/bync/4.0/) which permits unrestricted non-commercial use, distribution, and reproduction in any medium, provided the original work is properly cited. competitiveness within weed populations and with other crops across all over the world. This may help for adaptations in crop management practices which in turn will affect weed growth or the proliferation of some species.

Rice is one of the most important crops in the world. Among the major crop species, rice is the most stable food crop in Asia where more than 90% of the world rice is produced. Rice is always a vulnerable crop to climate change in terms of variation of yield and quality (Wassmann et al., 2009). Rice alone contributes a major share of the dietary requirement for the one-third population in the world. It was predicted that climate change may have a positive or negative impact on rice production irrespective of the area (Horie et al., 2000). Among the different growth stages of rice, few stages are very sensitive to temperature. Variation of temperature during growth stages highly influenced on yield and it could end up in different vegetative and reproductive outcomes (Horie et al., 2000).

Increasing temperature influences on both crops and weeds. Crop performance is closely related to the weed growth inhabiting adjacently. Weeds are the serious factor of the yield loss in rice production in the world. Rice yield loss due to the weed infestation is around 10 percent of total production throughout the world (Bastiaans and Kropff, 2003). The rice yield reduced from 40 to 100% due to the weed infestation in Korea (Kim and Ha, 2005). Both annual and perennial weed species are the most dominating pests in paddy fields in Korea during the past two decades. Presence of perennial weeds has increased from 19% in 1971 to 54% in 1981 and 60% in 1990. Park et al. (2002) reported that the most dominant weed species *M. vaginalis, E. oryzicola, L. prostrata, S. planiculmis, E. kuroguwai,* and *S. sagittifolia* have been found in China, Japan, and Korean paddy fields. Although, these weeds were originated in different locations, they are mostly visible in every rice fields of these countries.

Many studies have been undertaken to investigate the ecophysiological effects of elevated temperature and CO_2 on crops (Jones and Thornton, 2003; Tubiello et al., 2002). Most of the previous studies have been conducted to investigate the effects of elevated temperature on crops, e.g. the effects of elevated temperature on rice yield and growth during the last several decades (Baker, 2004; Baker et al., 1992; Horie et al., 2000; Imai et al., 1985; Kim et al., 2003; Sakai et al., 2006; Sasaki et al., 2007; Yang et al., 2006; Yoshida, 1973a, b; Ziska et al., 1996). Most of the weed species in rice cultivation showed their dominance in machine transplanted paddy fields (Chae and Guh, 1999) than direct water-sown rice field (Kim and Pyon, 1998) and the occurrence of perennial weed species were in temperate rice fields (Kim, 1983).

However, studies on the growth response of rice and dominant weed population under elevated temperatures have not been investigated in details yet. Climate changes may vary with regions and might influence differently on rice and weed growth. The growth response of weed species and rice cultivation may have diverse effect under elevated temperature regimes. So, it is necessary to conduct research regarding on rice growth due to the competitiveness with paddy weeds under elevated temperature conditions in many areas. Here, we investigated the growth response of rice crops as well as annual and perennial weed species those are dominant in Korean paddy fields under elevated temperatures.

Materials and Methods

Experimental site and manipulated temperature in the field phytotrons

The experiment was carried out at the experimental farm in Chungnam National University, Daejeon, Korea (127^{21} ' E, 36^{22} ' N, alt. 34 m) in 2015. Rice (*O. sativa*), three annual (*L. prostrata, M. vaginalis,* and *E. oryzicola*) and three perennial (*S. planiculmis, E. kuroguwai,* and *S. sagittifolia*) weed species were grown in four phytotrons, each in a unit plot of 20 m \times 5

m were built by establishing semi-circular (tunnel-shape) steel frame on the ground and then covered by thin clear plastic sheet to prevent rain and elevate temperature inside the phytotron. A temperature control device was engineered by sensors to automatically open and close the ventilation of plastic windows to pre-calculated variable apertures to allow for the exchange of air that maintained the desired elevation of temperatures (ambient and, 0.8, and 1.9, and 3.4 °C above ambient level). One phytotron was maintained at an ambient temperature as a control. Inside of each phytotron, a heater was installed for maintaining temperature and set up a digital temperature control box with internet mobile based control system to provide the necessary temperature for rice and different paddy weeds. The elevated temperature level was continuously monitored using an internet mobile based control system. Temperatures were measured in every 10 seconds by sensors in the phytotron and values were stored inside a smart cell phone system. Phytotrons were set to maintain temperatures at different levels i.e., at ambient, ambient+0.8°C, ambient+1.9°C, and ambient+3.4°C. The actual monthly mean temperatures in the four phytotrons during the rice and weed growing season were 25.7°C, 26.5°C, 27.4°C, and 28.9°C which were 0°C, 0.9°C, 1.8°C, and 3.2°C, respectively above ambient temperature (Fig. 1). Phytotrons achieved their purpose as rice and weeds adapted quickly and established successfully under phytotrons-generated temperatures. The study was done by completely randomized design (CRD) with four replications.

Plant materials

Seeds of rice cultivar (Dongjin 1), three annual, and three perennial weed seeds were collected from the experimental field at College of Agriculture and Life Sciences, Chungnam National University, Korea. Rice and weed seeds were placed to germinate in petri dishes with filter paper wetted with water in a controlled growth chamber maintaining the temperature of 30°C at day and 25°C at night for two weeks. It was considered as germinated when the radicle emerged through the seed coat. Seeds of rice cultivar and weeds were sown in plastic trays (one seed per cell) filled with upland paddy field soil. Rice

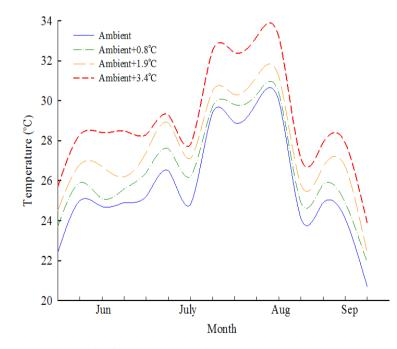


Fig. 1. Monthly temperatures in the four phytotrons during the rice and weed species growing season.

and weeds seedlings were raised inside of each phytotron based on different temperatures. Four weeks after sowing, rice and weed species were transplanted to plastic pots (one plant per pot) at 2-3 leaf stage. The size of each plastic pot was 20 cm inside diameter, 17.0 cm height, 0.2 cm thickness, and filled with a mixture of commercial potting soil and sand. The total number of experimental pots was 560. In each phytotron, a total of 140 pots were used for seven plant species with four replicates which were arranged randomly with 40 cm space among each other. After that different temperature regimes were maintained as per experimental specification and the water volume was maintained up to 3 ± 1 cm by 2 to 3 time's top irrigation in a day.

Sampling and harvesting of plants

The plant height, dry weight, and leaf area were recorded every 10 days following sowing time to until 110 days. Rice and all weed species were collected by plucking them from ground level (except root) and transferred to the laboratory immediately after collecting for recording necessary parameters. For dry matter assessment plant samples, both rice and weeds were softly wrapped with clean paper towels and placed in an electric oven drier at 72°C for three days prior to measuring the dry weight with an electric balance. The leaf area was determined with an electronic planimeter (Li-3100C with LI-3050 conveyer accessory, LI-COR, Daejeon, Korea).

Statistical analysis

The data were tabulated as mean \pm standard error for growth parameters (plant height, dry weight, and leaf area) of rice and weeds and were analyzed by using the one-way analysis of variance (ANOVA) procedure with SPSS 17.0 (SPSS, Chicago, IL, USA). The differences between the means of the treatments were adjusted by using Duncan's multiple range test. In all the analyses, significant effects were declared at P < 0.05.

Results and Discussion

It was observed that all plant species responded positively to the elevated temperature while the growth rate of weeds was higher than that of rice and the highest increase of plant height, dry weight, and leaf area were obtained at the ambient+3.4°C (Table 1). Rice plant height was increased by 17.2% at the condition of ambient+3.4°C than it was at the ambient temperature condition. The plant height of annual weeds i.e. *E. oryzicola*, *M. vaginalis*, and *L. prostrata* were 87.6%, 39.3%, and 32.9% higher, respectively at the ambient+3.4°C than they were at the ambient. *E. oryzicola* showed the highest increase of plant height of *S. planiculmis*, *E. kuroguwai*, and *S. sagittifolia* were 26.1%, 16.9%, and 81.8% higher, respectively at the ambient+3.4°C compared to the ambient condition. It is mentionable that *S. sagittifolia* showed the highest increase rates of plant heights at all elevated temperature conditions compared to other weed species and rice (Table 1). Elevated temperature created an environment to induce the growth of plant height rapidly in rice and weeds which might be occurred due to its adaptation to the environment.

Leaf area of rice was 87.8% higher whereas *E. oryzicola* exhibited 57.5% higher at the ambient+3.4°C than that of the respective control at the ambient, which was the smallest increase rate at the ambient+3.4°C among other plants. Leaf areas of the other two weed species *M. vaginalis* and *L. prostrata* were 95.2% and 214.3% higher, respectively at the ambient+3.4°C

compared to the ambient temperature. Among the weeds species, *L. prostrata* showed the highest increase rates of leaf areas at all elevated temperature conditions (Table 1). Therefore, there was a strong positive relationship between growth parameters observed at different growth stages and temperature elevation. Daily rate of the increase in leaf area per plant appeared to be ruled mainly by the rate of leaf expansion of individual leaves where water and assimilates were not limited which was also largely influenced by temperature. The leaf area usually depends on the numbers and sizes of leaves, both of which are influenced by the effects of temperature on leaf initiation and rate of expansion.

A rapid increase of dry weight of rice and annual and perennial paddy weed species has been detected under elevated temperatures based on the non-linear regression analysis of accumulative dry weight of rice, three annual and three perennial weeds (Fig. 2 and 3). The estimated maximum dry weight of rice at the ambient $+3.4^{\circ}$ C was 30.4% higher while dry weight of *E. oryzicola*, *M. vaginalis*, and *L. prostrata* were 78.2%, 171.4%, and 211.8% higher, respectively at the ambient $+3.4^{\circ}$ C than that of the ambient condition. *L. prostrata* showed the highest increase rates of dry weight at the ambient $+3.4^{\circ}$ C (Fig. 2). Likewise, dry weights of *S. planiculmis*, *E. kuroguwai*, and *S. sagittifolia* were 38.1%, 63.2%, and 124.8% higher, respectively at the ambient $+3.4^{\circ}$ C compared to their respective control at the ambient. *S. sagittifolia* showed the highest increase rates of dry weight at ambient $+3.4^{\circ}$ C (Fig. 3).

From a previous study in Korea, it was reported that seedling emergence of *M. vaginalis* and *Schoenoplectus juncoides* took place 1-2 days earlier and their growth took place 3 days earlier under elevated temperature (Park et al. 2010). In another study, Won et al. (2016) proclaimed that rice and three major paddy weed populations and their growth pattern response was altered under elevated temperature conditions in Korean paddy fields. Inhibition of growth with the increase of temperature often occurs through induction of ascorbic acid (ABA) as reported by Essemine et al. (2010). Furthermore, Kumar et al. (2011), as well as Piramila et al. (2012) reported that the physiological stress coursed by the increase in temperature on mungbean (*Phaseolus aureus* Roxb) and the black gram plant. Global climate change not only impacted by temperature but also depends on CO_2 concentration in the atmosphere. Therefore, invasive weeds (*Lantana* and *Parthenium*) may become more aggressive under elevated temperature and higher CO_2 condition (Naidu, 2014). It is easily understandable from our study that elevated temperatures enhance the growth of *E. oryzicola* and *L. prostrata* more than that of *M. vaginalis* and rice. *E. oryzicola* showed the increase in height while *L. prostrata* showed the increase in dry weight and leaf area under elevated

Crowth paramotors	s Species -	Temperature (°C)			
Growth parameters		Ambient	Ambient+0.8°C	Ambient+1.9°C	Ambient+3.4°C
Plant height (cm)	Oryza sativa	97.3±1.33a ^z	106±0.58b	107±1.67b	114±1.93c
	Echinochloa oryzicola	89.0±1.00a	116±4.05b	127±1.86b	167±5.07c
	Monochoria vaginalis	28.0±0.00a	29.5±1.50ab	32.5±0.50b	39.0±1.00c
	Ludwigia prostrata	85.0±0.00a	95.5±0.50ab	104.5±4.50bc	113.0±5.00c
	Scirpus planiculmis	119±3.06a	140±0.71b	141±4.93b	150±0.33c
	Eleocharis kuroguwai	84.7±1.33a	88.3±1.20b	94.1±0.52c	99.0±1.29d
	Sagittaria sagittifolia	33.0±1.00a	43.3±1.53b	47.9±3.12b	60.0±3.46c
Leaf area (cm ²)	Oryza sativa	5,556±632a	6,993±193ab	7,399±618b	10,432±555c
	Echinochloa oryzicola	6,094±326a	7,743±148.1b	8,773±827.4bc	9,598±631.4c
	Monochoria vaginalis	1,991±230.3a	2,912±214b	3,575±86.5bc	3,887±221c
	Ludwigia prostrata	848±16.4a	1,392±504a	1,928±1.31ab	2,665±320b

Table 1. Growth parameters of rice, annual and perennial paddy weed species under elevated temperature conditions 110 days after sowing.

²Values with different letters within the same row differ significantly (P<0.05).

temperatures. It was detected that plant height and dry weight of perennial weed species of *S. sagittifolia* was much higher under elevated temperatures compare with rice and other perennial weed species.

The results of this study suggest that the growth of rice and weeds was higher under elevated temperature conditions. The present rate of the emission of greenhouse gases gradually increases of the world's ambient temperature, causing global warming vis a vis climate change. These phenomena will response to plant for adaptation under elevated temperatures and necessary mechanisms in this situation need to be better elucidated for most of the agricultural crops as well as forest and orchard crops and this is worth considering in the Korean Agricultural Transformation Agenda.

Acknowledgement

This work was carried out with the support of the "Cooperative Research Program for Agriculture Science & Technology Development (Project No. PJ01283702)" Rural Development Administration, Republic of Korea.

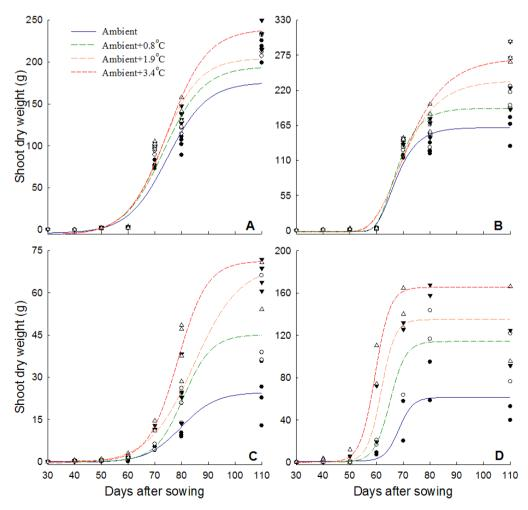


Fig. 2. Shoot dry weight of rice and annual weed species grown under elevated temperature regimes in field level phytotron (A: *Oryza Sativa,* B: *Echinochloa oryzicola,* C: *Monochoria vaginalis,* D: *Ludwigia prostrata*).

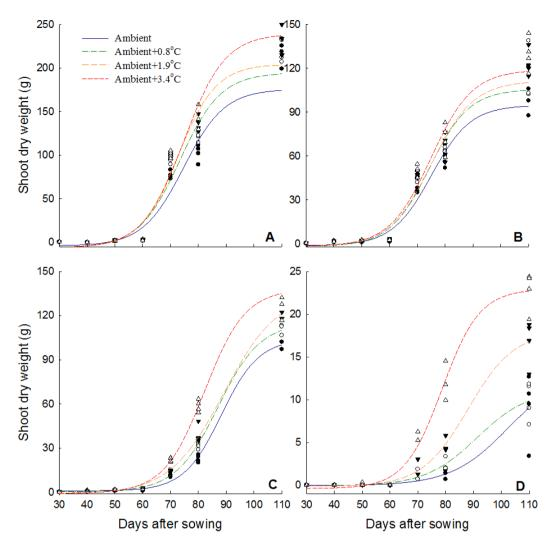


Fig. 3. Shoot dry weight of rice and perennial weeds species grown under elevated temperature regimes in field level phytotron (A: *Oryza Sativa*, B: *Scirpus planiculmis*, C: *Eleocharis kuroguwai*, D: *Sagittaria sagittifolia*).

References

- Baker, J.T. 2004. Yield responses of southern US rice cultivars to CO₂ and temperature. Agric. For. Meteorol. 122:129-137.
- Baker, J.T., Allen Jr., L.H. and Boote, K.J. 1992. Temperature effects on rice at elevated CO₂ concentration. J. Exp. Botany. 43:959-964.
- Bastiaans, L. and Kropff, M.J. 2003. WEEDS Weed Competition. pp. 1494-1500. Encyclopedia of Applied Plant Sciences, Elsevier, Oxford, UK.
- Chae, J.C. and Guh, J.O. 1999. Occurrence and control of weeds in direct-seeded rice paddy in Kor. J. Weed Sci. Tech. 44(4):391-404. (In Korean)
- Essemine, J., Ammar, S. and Bouzid, S. 2010. Impact of heat stress on germination and growth in higher plants: Physiological, biochemical and molecular repercussions and mechanisms of defense. J. Biol. Sci. 10: 565-572.

http://dx.doi.org/10.3923/jbs. 2010. 565. 572

- Horie, T., Baker, J.T., Nakagawa, H., Matsui, T. and Kim, H.Y. 2000. Crop ecosystem responses to climate change: Rice. In: Climate Change and Global Crop Productivity (ed. by. Reddy, K.R. and Hodges, H.F.). pp. 81-106. CAB International, Wallingford, Oxon, UK.
- IPCC (Intergovernmental Panel on Climate Change). 2013. Climate change 2013: The physical science basis, working group 1: Contribution the fifth assessment report of the intergovernmental panel on climate change. Cambridge University Press, NY, USA.
- Imai, K., Colman, D.F. and Yanagisawa, T. 1985. Increase of atmospheric partial pressure of carbon dioxide and growth and yield of rice (*Oryza sativa L.*). Jpn. J. Crop Sci. 54:413-418. (In Japanese with English summary)
- Jones, P.G. and Thornton, P.K. 2003. The potential impacts of climate change on maize production in Africa and Latin America in 2055. Global Environ. Change. 13:51-59.
- Kim, S.C. and Ha, W.G. 2005. Direct seeding and weed management in Korea. pp. 181-184. In: Rice is Life: Scientific Perspectives for the 21st Century. Proc. of the World Rice Res. Conf., 4-7 November 2004, Tsukuba, Japan.
- Kumar, S., Kaur, R., Kaur, N., Bhandhari, K., Kaushal, N., et al. 2011. Heat-stress induced inhibition in growth and chlorosis in mungbean (*Phaseolus aureus* Roxb.) is partly mitigated by ascorbic acid application and is related to reduction in oxidative stress. Acta Physiol. Plant 33:2091–2101.
- Kim, H.Y., Lieffering, M., Kobayashi, K., Okada, M., Mitchell, M.W., et al. 2003. Effects of free-air CO₂ enrichment and nitrogen supply on the yield of temperate paddy rice crops. Field Crops Res. 83:261-270.
- Kim, H.H. and Pyon, J.Y. 1998. Weed occurrence and yield loss due to weeds in different direct-seeded rice paddy fields. Kor. J. Weed Sci. 18:12-19. (In Korean)
- Kim, K.U. 1983. Control of perennial weeds in rice in temperate zones. pp. 243-253. In: Proceedings of the Conference on Weed Control in Rice, IRRI, Los Banos, Philippines.
- Naidu, V.S.G.R. and Murthy, T.G.K. 2014. Crop-weed interactions under climate change. Indian Journal of Weed Science 46:61-65
- Piramila, B.H.M., Prabha, A.L., Nandagopalan, V. and Stanly, A.L. 2012. Effect of heat treatment on germination, seedling growth and some biochemical parameters of dry seeds of black gram. Int. J. Pharm, Phytopharmacol. Res. 1:194-202.
- Park, J.E., Lee, I.Y., Moon, B.C., Kim, C.S., Park, T.A., et al. 2002. Occurrence characteristics and dynamics of weed flora in paddy rice field. Kor. J. Weed Sci. 22(3):272-279. (In Korean)
- Park, M.W., Kim, J.W., Lim, S.H., Lee, I.Y. and Kim, D.S. 2010. Prediction of seedling emergence and early growth of *Monochoria vaginalis* and Scirpus juncoides under elevated temperature. Kor. J. Weed Sci. 30:103-110. (In Korean)
- Sakai, H., Hasegawa, T. and Kobayashi, K. 2006. Enhancement of rice canopy carbon gain by elevated CO₂ is sensitive to growth stage and leaf nitrogen concentration. New Phytol. 170:321-332.
- Sasaki, H., Hara, T., Ito, S., Uehara, N., Kim, H.Y., et al. 2007. Effect of free-air CO₂ enrichment on the storage of carbohydrate fixed at different stages in rice (*Oryza sativa L.*). Field Crops Res. 100:24-31.
- Tubiello, F.N., Rosenzweig, C., Goldburg, R.A., Jagtap, S. and. Jones, J.W. 2002. Effects of climate change on US crop production: Simulation results using two different GCM scenarios. Part I: Wheat, potato, maize, and citrus. Climate Res. 20:259-270.
- Won, O.J., Eom, M.Y., Kim, Y.T., Bir, M.S.H., Park, T.S., et al. 2016. Growth response of rice and paddy weeds under elevated temperature. J. Fac. Agr., Kyushu Univ. 62(1):63-67.
- Wassmann, R., Jagadish, S.V.K., Heuer, S., Ismail, A., Rdona, E., et al. 2009. Climate change affecting rice production: The physiological and agronomic basis for possible adaptation strategies. Adv. Agron. 101:59-122.

- Yang, L.X., Huang, J.Y., Yang, H.J., Dong, G.C., Liu, G., et al. 2006. Seasonal changes in the effects of free-air CO₂ enrichment (FACE) on dry matter production and distribution of rice (*Oryza sativa L*.). Field Crops Res. 98:12-19.
- Yoshida, S. 1973a. Effects of temperature on growth of the rice plant (*Oryza sativa L*.) in a controlled environment. Soil Sci. Plant Nutr. 19:299-310.
- Yoshida, S. 1973b. Effects of CO₂ enrichment at different stages of panicle development on yield components and yield of rice (*Oryza sativa L*.). Soil Sci. Plant Nutr. 19:311-316.
- Ziska, L.H., Manalo, P.A. and Ordonez, R.A. 1996. Intraspecific variation in the response of rice (*Oryza sativa L.*) to increased CO₂ and temperature: Growth and yield response of 17 cultivars. J. Exp. Botany 47:1353-1359.